International Logistics Guide





CAMUTO GROUP



1

Updated December 2022

Reference Page

- Product Marking and Labeling Requirements: Pages 3-10
- Packaging: Pages 11-39
- Routing Guide: Pages 40-44
- Shipping Documentation: Pages 45-58

Product Marking & Labeling Requirements



CAMUTO GROUP



Product Marking and Labeling Requirements

- Designer Brands, Inc Camuto/VCS Group and Designer Brands Canada requires Country of Origin be marked permanently in English applied to the product in a conspicuous place.
- Patent # US9,538,814 B2 must be embossed on the outsole of footwear with a cork outsole insert.
- Designer Brands, Inc Camuto/VCS Group and Designer Brands Canada requires the material content to be marked permanently in English applied to the product in a conspicuous place. On footwear it is essential to differentiate the following three areas of the shoe:
 - Upper
 - Inner sole (sock lining)
 - Sole
- Wool Products must indicate:
 - The percentage (%) of wool in the material.
 - DBI name or RN # for VCS imports based on company and division, please check labeling RN# page.
- All products must include a UPC Sticker (on shoe box) or hangtag (accessories) that conforms to the VCS Group, LLC order requirement.

Product Marking and Labeling Requirements

• "All products containing <u>real fur</u> must be completely and accurately labeled to meet all the labeling requirements set forth in the Fur Products Labeling Act, the Truth in Fur Labeling Act and any applicable state fur laws, regardless of the value of the fur product, which includes, but is not limited to the following information:



- For any fur material, a clear stick-on label with gold print (fur label) is required on the sole of the shoe and a woven sewn in label is required on the handbag (check handbag labeling guidelines).
- All products containing <u>Faux Fur</u> must be completely and accurately labeled to include the words <u>Faux Fur</u>", and the material content of the <u>Faux Fur</u>, ex: 100% Terylene, in addition to meeting all the applicable federal and state labeling requirements.

Product Marking and Labeling Requirements

Fur Label Requirements:

- Size. No longer any size requirement
- Durability. The label must be durable enough to remain on the fur product until it is delivered to the consumer.
- Lettering.. No longer any font size requirement
- Order of information. The required order of information on the label is:
 - 1. Designer Brands Inc. is consignee on imported product (Use DBI as the company name)
 - 2. VCS Group, LLC. (Replaced by RN#)
 - RN# is based on the company and division, we have two numbers please check Appendix A attached for the correct number to be indicated.
 - 3. Whether the fur is natural or pointed, bleached, or dyed
 - 4. Name of animal
 - 5. If the fur product is composed of pieces
 - 6. Country of Origin

VCS Group,LLC Real Cow Hair Fur Fur Origin: China Dyed and printed out of whole skin

Country of Origin, Fur and Wool Labeling

- Footwear product requires Upper and Outsole Material in addition to he country or origin in the lining stamp in the heel cup.
- Handbag product requires the country of origin label sewn inside every handbag.
- Country of Origin label should be placed on the inside-left side of the handbag or item.
 - Below is our approved general format, but will vary depending on material.
- Items that contain any wool must indicate the percentage % of wool in the fabric blend in addition to listing the RN# on the label.
 - (Please note appendix A attached for correct RN based on company and division)



Real Cow Hair Fur Fur Origin: China Dyed and printed out of whole skir



Product Marking and Labeling Requirements Labeling – RN # details

- With the issuance of the two new RN# for VCS Group / Camuto Group product any item that requires <u>FUR</u> <u>or Wool label</u> will use the info below.
- FUR or Wool label the below divisions will use RN # 152745

Vince Camuto	
Vince Camuto Handbags	
Vince Camuto Men's	
Lucky Brand Footwear	
Lucky Brand Handbags	

- All other divisions currently shipping to VCS Group, LLC. will use the VCS Group RN # 154229
- With all/any new additions to the division listing moving forward, we will need to advise at time of set-up.

Ticketing Requirements for Handbags

Retail Price Ticketing

- Prior to Ex-Factory, *each* individual handbag must have a hangtag attached to the outside of the handbag, containing a 12 digit scannable UPC barcode. All hangtags must be RFID hangtags.
 - As seen below, the ticket retail price, must match retail price noted on submitted PO.
 - Print retail price clearly, by using at least <u>11 point</u> font.







Hangtag & Swift-Tag Standards for all Handbag Shipments

All price tickets should be securely affixed to the merchandise, so as to be clearly visible to the customers and sales associates at the time the product hits the floor.

- Do not use safety pins, straight pins, or other pins of any kind.
- ***** Do not loop strings around buttons or attach with pins or strings looped through button hole.
- * Where fabric damage is a concern, be aware of alternative locations for hangtag placement.



Packaging



CAMUTO GROUP




Poly-bag Requirements

All Handbags that are placed in poly-bags must contain the following message that needs to be printed on the poly-bag

Warning: To avoid danger of suffocation, keep this plastic bag away from babies and children.

Do not use this bag in cribs, beds, carriages or playpens. This bag is not a toy.




♦ Warning Label must be visible



- Polybags must have one hole in bottom corners front and back.
 Handbags are wrapped with one piece of tissue before placing in polybag, no tape used on tissue.
 Each handbag must be packed with a MICRO-PAK anti mold sheet.
 - UPC label is placed on lower right hand corner.

Additional Packaging Requirements 2 Paper-Tape

- 1. There should be very minimal tape use when packing a handbag. The polybags should only be closed with ONE piece of tape over the center, but ensuring that the Warning Label is not blocked from being seen.
- 2. All straps that are kept together (where applicable) should be using PAPER-TAPE, and not using scotch-tape at all.



Anti-mold measures

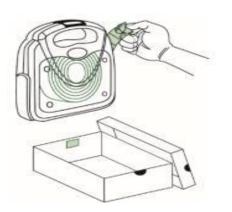
Anti-mold Desiccant Fresh& Biodry packet, green Anti-mold chip or anti-mold PE from chip and Anti-Mold wrapping paper (supplier Micro-Pak)

• Anti-mold Desiccant (Fresh & Biodry) only for women shoe shipments to USA, need 2 pcs (5g/pack) desiccant per pair for SANDEL/PUMP and 4 pcs (5g/pack) per pair for BOOTIE/BOOT (see picture1 below)

***international shipments and baby & kids shoes cannot accept any silica gel or Anti-mold Desiccant,

- When shipping handbags and footwear upper material is Nubuck, Fabric, suede or similar, shoes must be packed with Anti-mold PE sheet wrapping paper, one piece of paper for one shoe and then put in anti-mold poly bag with holes perforated and WARNING message in 3 languages in English, Spain, French. (SANDEL /PUMP/BOOTIE: 4 holes perforated; BOOT: 6 holes perforated, in this case just one piece tissue paper sheet will be used.
- For normal materials: one piece Anti-mold chip need to be affixed to box short end interior as sketch below. In order to maximize Micro-Pak anti-mold chips' function inside a shoe box, the chips should be affixed to the top of the short end opposite to the finger hole (if any) instead of the long end, this is to ensure the shoes not pressing the anti-mold chips and allowing the anti-mold atmosphere to be released from the chips more effectively.
- For long boot: need two Anti-mold chips affixed to box interior, one piece on long end and one piece on short side.







Picture 1

Case Label

- Computer generated product identification label that is human readable and machine readable by barcode scanner. See Box & Case Label System Web Portal Instructions.
- Label Dimensions: 10 cm wide X 15 cm long
 - Two case labels with the same <u>unique carton ID/ LPN</u> per case (Ref Page 34)
 - Unique carton ID/LPN is the number on the horizontal bar code. (Ref Page 36)
 - Last three digits are enlarged for ease of application.

Place one label on long end, and one on a short end of the carton. Two total labels in lower left corners. The labels should be placed 5cm from the bottom left corner and 5cm from side of carton. 5cm X 5cm



"Short side of carton"



15

"Long side of carton"

left of carton

- 5cm from bottom left side of carton

Updated October 2022

Carton Label Material Specifications

** Utilize the spec for the "Direct Thermal Uncoated Label"

Facestock

	Description	Caliper
Thermal Transfer Labels	Bright white paper facestock	2.4 mil - 3.6 mil
Direct Thermal Topcoated Labels	Bright white ultra smooth paper facestock with special topcoat	2.8 mil - 3.8 mil
Direct Thermal Uncoated Labels	Bright white ultra smooth paper facestock	2.8 mil - 3.8 mil

**

Adhesive

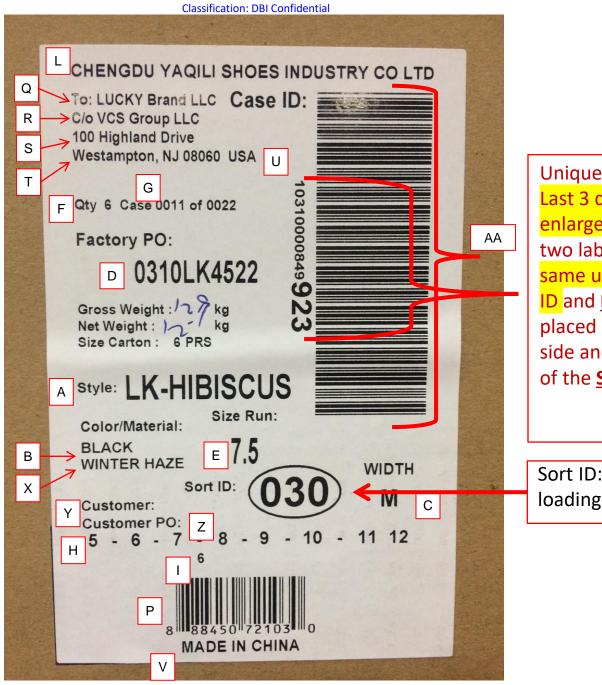
	Minimum Application Temperature	Service Temperature Range
Permanent Adhesive	+25°F	-65° to +200°F
Freezer-Grade Adhesive	-20°F	-65° to +180°F

Liner

35# - 40#, 2.1mil - 2.5 mil bleached kraft liner

OUTER CARTON MASTER LABEL

Following page shows the letter key code



Unique Carton ID: Last 3 digits must be enlarged. There are two labels with the same unique carton ID and <u>MUST</u> be placed on the long side and short side of the <u>SAME</u> case

Sort ID: use for loading (pg.43)

Updated October 2022

CSV COLUMN	COLUMN FIELD DESCRIPTION	DATA FIELD SIZE	
Α	Style Name	12	-
			-
B	Color Name	20	-
с	Width	20	-
D	Factory Order #	10	-
E	PrePack Code	06	-
F	Case Inner Quantity	08	-
G	Case Container Data	20	-
н	Factory Order #	60	-
1	Side Grid Qty 1	60	-
L	Size Grid Header 2	60	-
к	Side Grid Qty 2	60	F
L	Ship from Name	25	ĉ
м	Ship from Address 1	25	T O
N	Ship from Address 2	25	R Y
0	Ship from Address 3	25	
Р	UPC Code	12	Ā
Q	Ship to Name	25	B
R	Ship to Address 1	25	L
s	Ship to Address 2	25	-
т	Ship to Address 3	25	-
U	Ship to Country	3	-
v	Made in Country	30	-
w	Material Code	6	-
x	Material Description	25	-
Y	Customer Name	25	-
z	Customer PO - a quote is put in to preserve the leading zeros.	15	-
AA	Case ID BarCode	14	-

*Please note that excel case and UCC-128 label file layout above is part of the same document but has been split in the vendor guide

Bar Code Label Quality Check

We will test UPC labels and Case Labels using the below criteria:

- Image quality and dimensional accuracy
- Scan accuracy
- Label materials and adhesive
- Placement of the symbol / label on the item
- Last three digits on the UPC and the Case Label must be enlarged

Label samples must be sent for approval in time for testing prior to first shipment.





UCC-128 Labels

- Any factory PO requiring UCC-128 labels follow the below guideline
- The UCC-128 labels are to be placed on the label guide (check Corrugated Carton Layout pg.34) on the long side of the box in the bottom right corner in line with the label guide.



UCC 128 Label

Updated October 2022

UPC Label For Pair Boxes

- Label dimensions must be 10 cm (4.0 inches) long, 5 cm (2.0 inches) high
- Must list the style, color/material, size/width information
- 12 digit UPC-A format barcode with human readable code under barcode is required
 - Further information from the Camuto Group IT Department may be necessary to ensure that the barcode is set up in our internal system
 STYLE:

JS-CHINAH

LT LUGGAGE

SIZE/WIDTH:

7

COLOR/MATERIAL:

- Label must have shoe spec sheet picture on it
- The last 3 digits of the UPC must be enlarged
- Label must be placed on lower left hand corner of box
 - Please make note to factories that the Country of Origin and Material Composition should be checked during the confirmation process, prior to ex-fac.

Please note some customers have specific pair box label requirements

Questions regarding requirements should be sent to: The Division Production Representative

Exception

- Styles VC/VI(VCS)/LC three brands will have a different label size due to the box lid height.
 - The size will be 12 cm in length x 4 cm in height



UPC Label

Corrugated Carton Requirements Footwear & Handbags

Corrugated Cartons must top open on longest side.

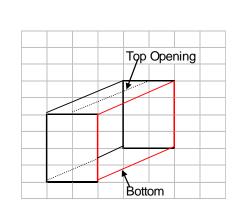
NOT the tallest side, shoebox UPC's must be visible on opening

The outer carton must open from top and bottom with no straps, bands or staples



٠

٠





- On long side of carton, 2 label placement guides need to be printed on each carton Located 5cm from carton bottom and 5cm from the left long side of carton See picture on page 34 for an example of label guide placement
- Carton marks: The factory name and country of origin must by printed on each long side of the carton

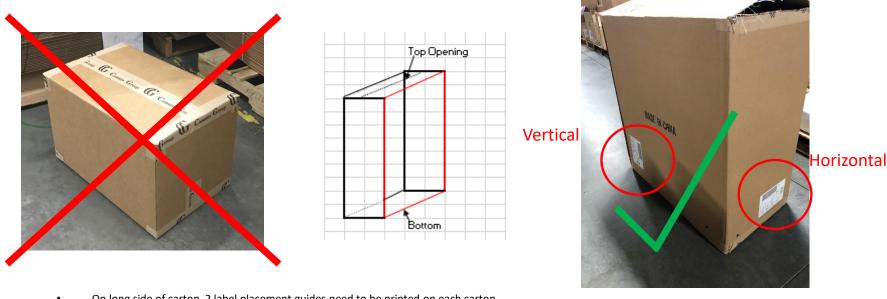
Corrugated Carton Requirements Boots

Corrugated Cartons must top open on tallest side.

New slide

NOT the longest side, shoebox UPC's must be visible on opening

• The outer carton must open from top and bottom with no straps, bands or staples



- On long side of carton, 2 label placement guides need to be printed on each carton Located 5cm from carton bottom and 5cm from the left long side of carton On short side of carton, label must be placed on side horizontal, on longer side label must be placed upright vertically See picture on page 34 for an example of label guide placement
- Carton marks: The factory name and country of origin must by printed on each long side of the carton

Corrugated Carton Requirements

Carton	Minimum	Dimensions are:
curton		Difficitiono di Ci

Minimum Carton Dims	INCH	CM
Length	12 1/2	32
Width	9	23
Height	7 1/2	19

Maximum Carton Dims	INCH	СМ
Length	36	91
Width	28	71
Height	24	60

Maximum Carton

Please check oversized carton label placement guidelines pages 28-30

Weight: should not exceed 45 lbs. = 20 Kgs.

-Please note some customers require specific dimensions for their orders-

Orders destined to ECLC (former name NJDC) inquires regarding dimensional requirements should be sent to : <u>BryantMaxie@camutogroup.com</u> First Cost and DIRECT shipment please inquiry please contact Division Rep for First Cost Customers

Classification: DBI Confidential Corrugated Carton Requirements

Nordstrom photo samples will now be shipped in a three pair prepack.

When shipping 3 pair shoes that <u>do not meet</u> the minimum carton dimensions. (page 31)

• Ship these 3 pair photo samples (only) in a 4 pair outer case placing a empty shoe box in the case.

There should not be any 1 pair cartons, if there are please reach out to <u>imports@camutogroup.com</u> to clarify.






Corrugated Carton Requirements

Packaging and Corrugate type

- All corrugate must be of acceptable quality, suitable for international shipping
 - Bursting test Minimum 200 lbs. per sq. inch
 - Min comb wt. facing 84 lbs. per sq. inch
 - Double wall cartons for Footwear, Handbags and Accessories
 - Jewelry reference Jewelry labeling and Packing Guide
- All cartons must be packed tightly to protect merchandise from collapse or damage during shipping.
- <u>Tape</u>
 - Tamper proof printed paper tape should be used. The "Camuto Group" logo should be printed on all tape.
 - The corrugated cases must be taped on all open edges, not covering any label or marking and **no straps, bands or staples should be used**.





Corrugated Carton Layout Footwear & Handbags

Tape all edges



Corrugated Carton Layout Oversized Carton Label Orientation





Printed label guides

Country of Origin

Label Guide Placement			
1	long side	5 CM from left edge	5 CM from bottom
2	long side	8 CM from right edge	5 CM from bottom
3	short side	5 CM from left edge	5 CM from bottom

Oversized carton are laid on side to ride conveyor system.

Correct label placement as above is critical in-order for label scanners to read.

Corrugated Carton Layout Oversized Carton Label Orientation



Label Guide Placement			
1	long side	5 CM from left edge	5 CM from bottom
2	long side	8 CM from right edge	5 CM from bottom
3	short side	5 CM from left edge	5 CM from bottom

Carton (case) Label Placement

Computer generated identification case labels are to be placed as looking at carton one long side and one short (right short side) of each case.







If the carton is over dimension with the oversized carton label, please add one empty white box to square off carton. Example instead of 1x9 empty box makes it 2x5. If neither above bring within dimension requirements please reach out to NYO production contacts and <u>BryantMaxie@camutogroup.com</u>





Inner Pair Boxes

•All shoe pairs must be placed inside a shoe pair box. One pair per shoe box

•Master Case quantity as specified on Purchase Order

•All inner boxes must stand on end.

•All shoe pair boxes must be labeled with a UPC label, and all labels must be facing the top master carton opening

•Please ensure all inner pairs are packed with label facing the same direction

• Poly bags are required for Suede & Fabric Uppers shoes only.



Any shoes that are placed in polybags must contain the following message

printed on the poly bag:

Child Safety Warning:

Warning: To avoid danger of suffocation, keep this plastic bag away from babies and children. Do not use this bag in cribs, beds, carriages or playpens. This bag is not a toy.

Additional Packaging Requirements

Floor Ready Standards

Presentation Standards:

- Handbags must be received in "floor ready" condition, ready for immediate placement on selling floor.
- VCS Group recognizes that some packing/protective material is necessary to protect the product, however the use of excessive material should be avoided (examples: foam/pins/inserts/tissue/empty space)
- Any hardware covered with plastic to prevent scratches during shipping must be easily removeable.
- In VC (not VV) any larger bags in leather need to be shipped with a dust bag. We do not ship dust bags with fabric bags, small cross bodies, phone cross bodies, wallets or any VV styles with dust bags. We do not ship with dust bags for Lucky.
- ◆ Take special care with fine fabrics which could be damaged easily while in transit.
- Please note that smaller Camuto branded product must be packed using EGG-CRATE method.
- Larger Camuto branded product such as large satchels and totes should use the NESTING method.
- Please work with the CGA Office to determine the required packing per style.
- The NESTING and EGG-CRATE method are the only two forms of packing approved for Handbags
- There MUST NOT be a piece of cardboard as a bumper guard around the carton inside walls but MUST have a piece of chipboard between the two bags in each layer.






Additional Packaging Requirements 5 Anti-Mold (1)

In order to prevent bag's mold ,each bag need to put one Anti-mold PE sheet as below size detail

· Here is some special points need you pay attention:

 for handbags less than 30CM X 30CM but bigger than 25CM X 25CM, use ONE PE SHEET (size 25cm x 25cm)

2) for handbags bigger than 30CM X 30CM, use TWO PE SHEET (size 25cm x 25cm)



Updated October 2022

Master Carton Labeling Requirements

All box and case labels must be printed per the **Camuto Group Box** and Case Label Portal instructions.

- Master Shipping Carton Labeling:
 - No shrink wrapping or plastic covering is permitted on exterior of carton, as it may affect scan ability of the Carton ID label at the NJDC/customer level
- Master Shipping Carton Requirements:
 - Case packing requirements should be followed as below instruction.
 - Pack handbags "flat", front side facing up
 - Do not make folds
 - Do not over pack or under pack cartons
 - Place additional layer of corrugated packing under opening of top and bottom seams of carton, *prior to sealing*, to avoid the product being damaged
 - Seal cartons securely with security/reinforced Camuto Group tape.
 - All openings on all sides of the carton, including edges must be sealed following the same standards/guidelines as our shoe ware.



Boot Shipment and Packaging Requirements

- All boot shipments are to be packed as 6 or 9 pairs per case or as instructed.
- All <u>boots that are longer than 40cm in length</u> must have additional shoe box label placed in the front and right long side of the box.
- Tall Shaft and Over the Knee Boots should never be packed as more than 9 pairs per case.



SHOE BOX LABEL 1



SHOE BOX LABEL 2

Carton Tape Info

• <u>Tape</u>

 Camuto Group Tape is no longer required, please change requirement to: Standard Brown Reinforced Shipping Tape with no logo details.

Name of company:

Hors Printing and Packaging Materials Company, Dongguan City. Jie Cheng Weaving Building, Guang Cai Road, Xin Ji District, Nan Cheng Area, Dongguan City (Note: The factory is located right behind the Jie Cheng Weaving Building)

Contact person:

Ms. Jin's ext. no: 8009 Ms. Linda's mobile no: 13649800345

Tel:	0769-22805658 / 22880965 / 23194535
Fax:	0769-22852350
E-mail:	info@dghorse.com
Website:	www.dghorse.com



Defacing a Case Label

Our distribution warehouse is an automated facility.

Pen and ink changes to the carton label are not detected at the time of receipt.



IF quantity shipping does not match quantity indicated on carton label.

- You <u>MUST</u> obtain updates to the purchase order and apply corrected labels
 - We understand there may be times the label correction can not be made as there is no time to get the corrected PO update and labels before the required ship date.
 - In these cases only:

You **MUST** deface the carton label as above by putting a thick black line horizontally

completely through the barcode as "A" above

Updated October 2022

Box and Case Label System Web Portal

- All labels must be printed as specified by the latest revision * of the Camuto Group Box & Case Label System Web
 Portal User Manual. You will be emailed a copy of this document.
- You must designate primary and secondary contacts to handle label printing immediately upon first PO receipt. Please email <u>CGEDI@camutogroup.com</u> with the following information:
 - 1. Contact name(s)
 - 2. Contact physical and mailing address
 - 3. Contact email address
- You will be emailed a copy of the User Manual and the necessary passwords and instructions by the Camuto Group IT department.
- <u>Any revision</u> to the purchase order will generate revision to the box and case labels and the latest version <u>MUST</u> be downloaded and applied to the shoeboxes and outer case.
- Our automated receipt systems will only accept the latest version of the purchase order and box and case label.

RFID label dimension: 4*7cm/4.9*5.4cm/4*8cm/4*12cm/5*10cm for Footwear

Label to include:

- STYLE
- COLOR/MATERIAL
- SIZE/WIDTH
- EPC LOGO INFORMATION
- 12-digit UPC-A format barcode with human readable code under barcode is required
- Shoe SKETCH from spec
- The last 3 digits of the UPC must be enlarged

Label must be placed on lower left-hand corner of box

IT Department ensures that the BARCODE is set up in our internal systems

ENCODING:

- FOLLOWS SGTIN96
- EACH PAIR IS UNIQUE CANNOT REUSE OR DUPLICATE RFID ENCODING RFID label supplier:
- Baoshen Science & Applied Technologies CO., Ltd

Contact information: Bonnie Lv, Email: <u>rd025@gzbsn.com</u>, Cell: +86 13829767669 Tel: +86 20 3620 1868



RFID LABELS GUIDELINES

- 1. If RFID UPC Label is applied incorrectly by factory (i.e. on wrong size shoe box), the label is to be removed in one piece with chip in place and replaced with a new label. IMPORTANT: ensure that the adhesive and inlay remain intact.
- 2. All damaged labels are to be RETURNED to BAOSHEN DO NOT DISCARD DAMAGED LABELS!





ROUTING GUIDE



CAMUTO GROUP



Updated October 2022

Booking

- VCS Group, LLC has established relationships with Forwarders in your respective countries.
- During this unprecedented time of limited vessel capacity
 - Factory MUST project its container booking needs **6 weeks prior to vessel sail date**, email the detail information on anticipated PO's that will be ready (freight bookings) to assigned forwarder, so they may prepare the space.
 - Understand that a few days to one week prior to shipment this may change slightly and communication with the
 forwarder is essential on any changes in order to guarantee space and avoid costly penalties imposed by the Steamship
 Line for non-delivery of containre3 for particular sailing.
- Please refer to the Approved Forwarders List available from your Camuto Group Factory Sourcing Office to specify the forwarder to use for air or ocean shipment. If any questions, contact imports@camutogroup.com.

Booking details

Camuto Origin Office contacts "Approved Forwarder" in country and works with factory and forwarder and arranges booking. CG nominated forwarder will send the booking details directly to the International Logistics Department at the NJDC for approval.

If there is no origin office in the transaction the factory will arrange booking directly with the "Approved Forwarder" in country and the forwarder will send the booking details directly to the International Logistics Department at the NJDC for approval.

Shipping Documents

Factory will supply a complete set of ship documents to Origin Office and/or Approved Forwarder in country.

CGA Origin Office will forward documents via email to <u>imports@camutogroup.com</u>

In the scenario where there is no logistics group within the origin office the factory **MUST**

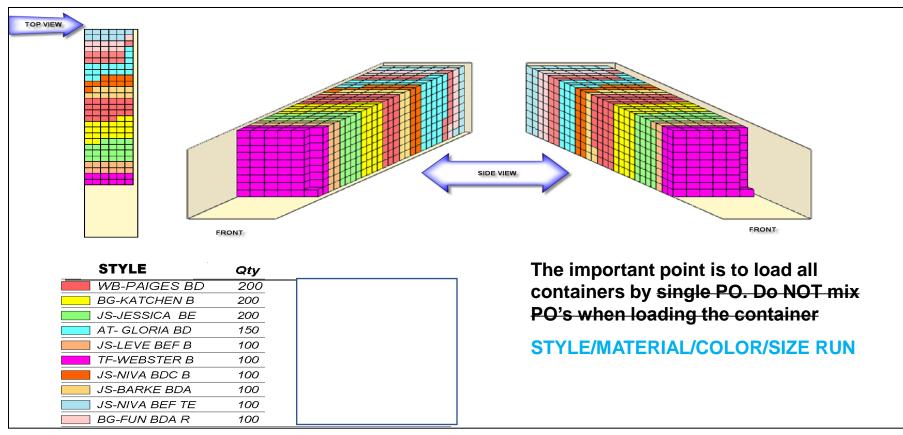
Provide a set of shipping document to the freight forwarder.

E-mail a complete set of shipping documents to <u>imports@camutogroup.com</u> indicating AIR SHIPMENT or OCEAN SHIPMENT in the subject line.

Camuto Approved Forwarders

~	U	<u> </u>		L	1	U U			,	IX	
Asia	- ECX Glo	bal									
	Unit 04-0)9, 21/F R	icky Cent	re							
	36 Chong	g Yip St., K	(wun Tong	3							
	Kowloon	, Hong Ko	ng								
	Loretta L	iu									
	Asst. Ger	neral Man	ager								
			-	Tel: +852	3529 310	1 Cell: +85	52 9646 1	018 +86 1	55 075 6	7648	
	Loretta.L	iu@euroc	argo.hk								
Sout	th America	- ECX Glo	bal								
	Av. Carlos	Strassburg	uer Filho, 5	796, Sala 23	3						
	Campo Bo	m, RS 9370	0-000 BR								
	Tel: +55 51	3038-3333	(branch lin	e 1319) Cel	l: +55 51 99	226-5437					
	sfaller@e	urocargo.co	om								
	Samuel Fa	ller									
Euro	pe- ECX G										
	Via Di Gon										
		cany 59100	IT								
	Tel: +39 05										
		urocargo.c	om								
	Flavio Ant										
	Ocean Op	erations									
		1	1	1							

Container Loading Requirements



The following is critical to our automated receiving process:

- Please ensure that maximum CBM is loaded onto the container
- •All shipments MUST load by :
 - .<u>Style, Material, Color and Size Run (SORT ID page 36) with no regard of PO number.</u>
- USE NO SOLID WOOD PACKING MATERIAL IN CONTAINER
- You MUST use the 3 digit Sort ID (in circle on carton label Pg.36) as a loading guide.

Hanging Dry Sacs

• Follow Super Dry recommendation for quantity of Hanging Dry-Sacs to be place in each container based on size.

Contact information for Super Dry

China (Shenzhen Office) Super Dry Desiccant Co., Ltd Building 3 Express Luck Industrial Park No.88 Baotongnan Road Xikeng, Heng Gang Town Long Gang District, Shenzhen, China

Contact – Candy Huang Tel – 86-755-8521-7133 Mobile – 86-138-2328-5501 Fax – 86-755-8973-7601 Email – <u>candy@superdryers.com.cn</u>

Contact – Minnie Huang Tel – 86-755-8973-7600 Mobile – 86-138-2332-1810 Fax - 86-755-8973-7601 Email – minnie@superdryers.com.cn



Updated October 2022

Shipment Documentation



CAMUTO GROUP



Updated October 2022

Documentation

- Shipping Documents for shipment consigned to Designer Brands Inc. (DBI) in Columbus, Ohio are to be e-mailed to
 - <u>lyndaberg@dswinc.com</u>;
 - <u>patriciarendon@dswinc.com</u>;
 - and
 - <u>brokerage@eurocargo.com</u> for shipments that discharge East Coast ports of NY/NJ or Norfolk
 - and to brokerage1.lax@eurocargo.com for shipments that discharge West Coast ports of LA/LGB, SEATTLE/TACOMA, Prince Rupert
- Shipment documents for consignee Designer Brands Canada get email mailed to <u>DBCImports@designerbrandscanada.com</u>
- Shipment documents for shipment to VCS Group are to be sent to imports@camutogroup.com

Include:

- Commercial Invoice
- Packing List
- Interim Footwear Invoice (IFI) for footwear only
- Manufacturers Letter of Guarantee
- Country or Origin MUST be indicated on the commercial invoice and FORM A or related Country of Origin documents supplied for Free Trade Agreement and General System of Preference (GSP) countries.
- Supplier Questionnaire loading (for ocean shipments)
- Copy of the AWB or Ocean Bill of Lading
- Copy of FORM A for shipment from GSP or Free Trade Agreement country

Commercial Invoice

- 1) COMMERCIAL INVOICE BASIC A signed Commercial Invoice in English that references the PO number, country of origin, manufacturer name and address, shipping terms, quantity, price per individual unit (in US dollars), SKU number(s), HTS # full 10 digit and a full description of the merchandise. All discounts must be stated separately from the per-unit cost of merchandise. All rebates, drawbacks and bounties granted upon the exportation of merchandise must be itemized separately. Items considered 'free of charge' must have a commercial value listed for Customs purposes.
- 2) INVOICE BUYING AGENT'S COMMISSION (if applicable) Said Commercial Invoice must contain the statement:
- 'A Buying Agent's commission was invoiced separately and paid to (insert Agent's name) under a separate invoice.'

Commercial Invoice

Template Provided

- Name and address of Seller/Vendor and name and address of shipper.
- Name and address of Purchaser/Consignee (must state the importer of record)
 - Designer Brands, Inc 810 DSW Drive Columbus, Ohio 43219

VCS Group, LLC 1407 Broadway 3rd Floor New York, NY 10018 Designer Brands Canada 44 Kodiak Crescent North York, Ontario M3J 3G5 Canada

- Invoice Number and Date
- Port of Loading Port of Discharge
- Vessel Name, Vessel Sail Date, Vessel Arrival Date
- Term of Sale Net 60
- Style Name or Number from Purchase Order by color and material and Purchase Order Number(s), HTS code
- Quantity shipped (CTNS and Pairs), By Purchase Order, By Color, By Material
- Purchase price in the currency of the purchase with currency type specified. (This must be shown as the FOB price.)
 - Unit Price
 - Total Invoice Amount
- INCO Terms of Sale (FOB <u>Departing Port/Airport</u>). For example, FOB Hong Kong
- All discounts, and reasons for the discounts (if applicable)
- Country of Origin
- Name and address of actual factory as indicated on the purchase order.
 - Name and address of any subcontractor used in origin conferring process assembly outsole to upper for footwear and cut and sewn for handbags. (*)
- Buying Agent Commission Statement If a commission is paid separately to a bona-fide buying agent and vendor on invoice is factory, invoice must include statement that "Buying commission in amount of \$ xxxx or 3% of FOB price is paid separately to ______Bonafide Buying Agent.
- Wire Payments Instructions

(*) See commercial invoice FAQ's

Sample Commercial Invoice template

SHIPPER / BILLING ENTIRY NAME SHIPPER / BILLING ENTIRY ADDRESS

				Comme	rcial Invoice				
Commercial	SHIPPER:				Invoice Number		Shipmen	at Number	
Invoice	***				XXXX				
Frequently	xxx				Documents Date		Delivery Nu		
	XXX				Aug 9, 20	21	Denveryive	moer	
Asked	Sold To :				Port of Loading		Sailing Date	e(ETD)	
Questions	VCS GROUP LLC				SHANGHALO	HINA		Aug 11	. 2021
(FAQ)	1407 BROADWAY 3RD PH: 929-298-6200	FLOOR NEW YORK,N	Y 10018		Port of Discharge		Arrival Dat	e(ETA)	
distributed	PH: 929-298-0200				LOS ANGELI	ES,CA		Aug 29.	, 2021
					L/C Number		Vessel		
with the					T/T 60day	s	co	OSCO SHIPPINO	PANAMA/029E
commercial	Goods Description	MEN'S FOOT				Quan	-	UNIT PRICE	TOTAL AMOUNT
invoice	PO	STYLE	COLOR	MATEIRAL	H.T.S CODE	CTNS	PAIRS	USD FOB S	USD HANGHAL CHINA
	XXXXXXXXX	XX-XXXXXX	COGNAC/JAVA A	STI MEN/GROSGRA	AIN 6403,99,6075	460	5520	USD 10.20	USD 56,304.00
template.	~~~~~~		200102/ 2014		040515510075	400	5520	000 10120	0.00 50,504100
					TOTAL:	460	5520	USD	56,304.00
Country of	THIS INVOICE TOTALS U.S. DOLLA	ARS KONE HUNDRED TWELVE TH	XUSAND SIX HUNDRED AND I	IGHT ONLY.					
Origin needs	* Country Of Origin :	CHINA							
to be clearly									
-	* Manufacturer :	MANUEAC	TURING FACTOR	NAME	Subcontractor:	SUBCONTR		ACTORY NAME	
indicated on	- Manufacturer :	MANOPAC	TOKING FACTOR	T INAPIC	Subconfractor.	SOBCONTRA	ACTOR PA	ACTORT NAME	
the		ADDRESS				ADDRESS			
Commercial		ADDRESS				ADDRESS			
Invoice	Factory Code	325014							
Invoice	WIRE INSTRUCTION		T/T 60days						
	BENERCIARY A/C NO.	-	*****						
	BANK BANK ADDRESS	-	XXXXX XXXXX						
	SWIPT CODE	-	XXXXX						
					SHIPPER / BILLION ENTTY NA	ME and CHOP			
									_

On the bottom right of the invoice will be information for DBI/DBC/Camuto Internal Use and will include formulas to obtain the information. This information is all reflected elsewhere on the invoice, the GL CODE is pulled from a data tab in excel workbook

CAMUTO INTERNAL USE ONLY

FCR #	xxxx
DATE	Aug 9, 2021
GL CODE	#N/A
Factory Code	325014

Updated October 2022

Packing List

- <u>Packing List must include the following:</u>
 - Vendor name and address
 - Purchase Order number
 - Style name
 - Style color
 - Style material
 - Size run or Prepack code (shoes)
 - Quantity breakdown in pairs and cases
 - Dimensions each carton (L x W x H)
 - Net and Gross weight each carton indicate in kilos or pounds
 - Total number of cartons
 - Total Net and Gross weight of the uni
 - Total cubic measurement

l	HUIZHOU LAM 1-17 BUILDING HUANGBU TO	A-15 BLOCK,	HAIBIN TWO ROAD	l				FROM TO:	MI:		HON NEW	G KOI YORK	VG PO						ETD ETA Invoid	e No.		####	##### ##### IS3941							
Sold To :	VCS GROUP L 411 WEST PUTI GREENWICH.(NAM AVENUE					I	Notify		WEST TEL: 8	RINGS AMPT 56-845	DE ROJ	08060 AX: 85	& 6-261-1 1550		13 1466 5 , N . erry M 18 - 978	Aven 1.1143 arino 3-080	uc 4 8												
PO	STYLE	COLOR	MATERIAL	RUN CODE	CAR	ONI	NO.	5	**	6	**	7	**		SIZE		***		 11	==	12			TOTAL PAIRS	CBM / Carton	Total CBM	N.W. / Carton (kg)	Total N.∀.(kg)	G.V./ Carton (kg)	
0707JS3941	I JS-MONRAH	FAWNY	LUX KID SUEDE	B55	1	-	1			1	2	2	2	2	2	2	1	1				15	1	15	0.12	0.12	9.60	9.60	13.50	
				B6F	2	-	3					1	1	1	1	1		1				6	2	12	0.05	0.10	3.84	7.68	5.40	
				B6Q	4	-	5					1	1	2	1	1						6	2	12	0.05	0.10	3.84	7.68	5.40	
				B61	6	-	10							1	1	1	1	1	1			6	5	30	0.05	0.24	3.84	19.20	5.40	
				B62	11	-	12			1	1	1	1	1	1							6	2	12	0.05	0.10	3.84	7.68	5.40	
				B65	13	-	13	1	1	1	1	1			1							6	1	6	0.05	0.05	3.84	3.84	5.40	
				B9A	14	-	15			1	1	1	1	1	1	1	1	1				9	2	18	0.07	0.14	5.76	11.52	8.10	
				B9Q	16	-	17					1	1	1	1	2	1	1	1			9	2	18	0.07	0.14	5.76	11.52	8.10	
				MOLL	18		22	1	2	2	2	2	2	1								12	5	60	0.09	0.47	7.68	38.40	10.80	ĺ
				MDH	10	-	22	·	~	2	~	~													0.00	0.11	1.00	00.40	10.00	١,

Interim Footwear Invoice (IFI)

- Footwear factories will provide a completed Interim Footwear Invoice (IFI) for every Purchase Order (PO). If there are
 multiple upper materials for a PO then there will be one IFI for each upper material type. The IFI must be included with
 the commercial documents turned over to the forwarder at time of export.
- IFI is to be supplied for all Footwear shipments
 - Commercial Invoice number
 - Style name
 - Purchase Order number
 - Factory name
 - Authorized Signature
 - Color
 - Material

	H LAI FOOTWEAR COMPANY LIMITED		
	NC CGA130816F JO 0707JS1123		
	LE: JS-CALIE		
	OR: NUDE		
	ERIAL: PATENT		
	3.# : '6402.99.3165		
	FOOTWEAR CLASSIFICAT	TION	DATA FORM
	Complete questions 1through 8 for all footwear. Manufacturer's styla number(s),if any:	16	ls the footwear: a. zoris
	Importer's style and/or stock number(s),if any:		a. zoris b. made on a base or platform of wood
	Identify the material which makes up the greatest portion of the		c. made on a base or platform of cork
	external surface area of the upper/accessories and reinforcements		d. open toes or open heels
	exclueded)		e. exclusively adhesive construction X
	a. leather		f. slip-on type
	b. rubber and/or plastics("R/P") X		g. one piece molded sandal
	c. textile materials	_	h. none of the above
	d. other materials	C	Complete question 17 only when uppers are leather and soles are leather,composition leather,or R/P
-4.	Identify the materials which makes up the greatest portion of the solein contact with the ground (accessories, rein-	47	and soles are leather,composition leather,or HrP Is the footwear :
	forcements, spikes, etc. <u>excluded</u>) :		a, welt construction
	b. leather		b. turn,or turned construction
	b. composition leather		c. constructed with uppers consisting of leather
	c. B/P		straps across the footstep and around the big toe
	NT FOR DELAY OF SHIPMENT FOR		
	 B/P with textile materials representing the 		d. made on a base or platform of wood
	majority material in contact with the ground		e. constructed with pigskin uppers
1	e. other materials Is the footwear sports footwear(see definition on reverse)?		f. none of the above Complete guestion 18 only when the uppers are textile
· >.	is the rootwear sports rootwear[see derinition on reverse]? Yes No X		Complete question to only when the uppers are textile materials and soles are leather or composition leather
· 8.	is the footwear exclusively for men,youths, or boys?	18	Is the footwear less than 10% by weight of R/P <u>or</u> less than
	Yes No X		50% by weight of textile materials, and B/P?
7	Does the footwear have a protective metal toe cap?		Yes No
	Yes No	E	Complete questions 19 to 21 only when the uppers are textile
8	What is the height of the upper?		materials and the soles R/P
	a. covers the knee or higher b. covers the ankle but not the knee		Yes No Does the footwear have a foxing,foxing-like band or soles
	c. does not cover the ankle	13	Does the rootwear have a roxing, roxing-like band or soles that overlap the upper except at the toe or heel ?
в	Complete questions 9 through 16 only when uppers and soles		Yes No
-	are B/P		is the external surface area of the upper more than 50%
э	Is the footwear molded, vulcanized or cement construction ?		leather (leather accessories and reinforcements included)?
	Yes No		If yes, answer no further questions; if no continue to question a
#	Are the external surface areas of the upper ,the sole and		Yes No
	any lining(all accessories and reinforcements included)	21	Is the footwear:
	over 30% PVC?		a. less than 10% by weight of R/P
	Yes No X Is the footwear designed for use without closures?		b. constructed with uppers of vegetable fibers
- 11	is the rootwear designed for use without closures? Yes X No		(cotton,flax,ramie)
	Is the external surface area of the upper(all accessories		d, open toe or open heel
	and reinforcements included)over 30% R/P?		a. slip-on type
	Yes X No		f exclusive adhesive construction
#	Is the footwear protective in nature ?		g. athletic footwear
	Yes <u>No X</u>		h. none of the above
#	If the answer to question 13 is yes, are the uppers entirely	F.	Complete questions 22 and 23 only when uppers and soles
	of non-molded construction from a point 3cbm above the		are textile materials. Are the uppers and color concrete pieces?

Manufacturer Letter of Guarantee

MANUFACTURER'S LETTER OF GUARANTEE

An original signed Letter of Guarantee on official factory letterhead from the manufacturer that produced goods stating: 'I (Individuals Name), a duly authorized representative of (Factory Name) located at (Address including Country) do hereby verify that the following information pertains to the merchandise on invoice number (Invoice Number) for PO Number (PO Number).

Said Letter of Guarantee must contain the following information: Name of producing factory (location that origin conferring process took place – assembly of upper and outsole for footwear and cut and sew for handbags), contact person, e-mail address, address where the goods were produced (including city, state or province, postal code and country), and the style numbers produced at this factory. Said Letter of Guarantee must also contain either the above information about any subcontractors that were used, or the phrase 'No subcontractors were used'.

Certificate of Origin

- Country of Finish Goods Product **MUST** be indicated on the commercial invoice for all origins.
- Duty Free countries such as: Mexico, Ethiopia, Dominican Republic and certain items from India, Cambodia under GSP Vietnam and EU for shipments to Canada require FORM A and other additional documentation to substantiate the dutyfree claim. Check the Preferential Tariff Treatment section of this guide.

Preferential Tariff Treatment – Free Trade Agreements, General System of Preference (GSP)

- Following docs are needed at the time of shipment.
 - Shipping Documents will now include:
 - Commercial Invoice
 - Packing List
 - IFI Form (Footwear)
 - Bill of Lading
 - Generalized System of Preferences Certificate of Origin Form A
 - OR
 - Program Specific Country of Origin form, such as USMCA or CUSMA certificate
 - Component Questionnaire
 - Cost Sheet
 - Manufacturers Affidavit and Certificate of Origin form

Preferential Tariff Treatment – Free Trade Agreements, General System of Preference (GSP)

		CATE OF ORIGI	N			
Please print or type	CERTIT	CATE OF ORIG				
1. EXPORTER NAME AND ADDRES	88		2. BLANKET PE	RIOD (DDMMY)	Y)	
COLINA Business Group						
ZONA FRANCA TAMBORIL			FROM			
CARR. SANTIAGO, TAM	BORIL KM 5					
SANTIAGO, DOMINICAT						
Tel. 809-275-8800	THE OBLIC					
16.009-210-0000						
			то			
TAX IDENTIFICATION NUMBER:	130-67765-4					
3. PRODUCER NAME AND ADDRE	88		4. IMPORTER N	AME AND ADDI	RESS	
COLINA Business Group			VCS GROUP,			
ZONA FRANCA TAMBÓRIL			411 WEST PU	JTNAM AVE,		
CARR. SANTIAGO, TAM	BORIL KM 5		GREENWICH	CT 06830		
SANTIAGO, DOMINICAI	N REPUBLIC		USA			
Tel. 809-275-8800						
			1			
TAX IDENTIFICATION NUMBER:	130-67765-4		TAX IDENTIFICA			
		6. HS Tariff	7.	8. Other	9.	10.
6. DESCRIPTION OF GO	IOD(3)	Classification	Preference Criterion	Other	Producer	Country of Origin
LADIES SANDALS		6403.99.9065	B1	CBG-4668		DOMINICAN REPUBLIC
LADIES SANDALS	STYLE: JS-ELLROSE	0403.99.9005	D1	CBG-4666		DOMINICAN REPOBLIC
	PAIRS: 2148					
	PO: 0707JS4024					
TOTAL NET WEIGHT:	1.439.16 KG					
TOTAL GROSS WEIGHT:	2 384 28 KG					
TOTAL OROSS WEIGHT:	2,004.20 100					
11. Remarks - Observactiones						
12. Under oath I certify that:		•	•			
The Information on this document	t is true and accurate and I assur	ne the responsibility fo	r proving what is	hereby certifie	d.	
I am aware that I am liable for any	faise statements or materials on	nissions made or in oo	nneotion with this	document;		
- I agree to maintain, and present u	non mount documentation neo	essant to support this	ortificate and to	Inform In write	lag.	
all persons to whom the certificat						
The goods originated in the territor				s specified for		
those goods in the Central Americ		the territories of the	Parties; unless th	iose specificali	y	
there has been no further product						
there has been no further product determined in Article 4.12. Annex	4.1, or Apendiz 3.3.8.					
there has been no further product determined in Article 4.12. Annex This certificate consists of pa						
there has been no further product determined in Article 4.12. Annex	4.1, or Apendiz 3.3.8.		11b. COMPANY			
there has been no further product determined in Article 4.12. Annex - This certificate consists of pa 11a. AUTHORIZED \$IGNATURE	4.1, or Apendiz 3.3.8.		COLINA BUSI	NESS GROU	JP, SRL	
there has been no further product determined in Article 4.12. Annex This certificate consists of pa 11a. AUTHORIZED SIGNATURE 11b. NAME (Print or Type)	4.1, or Apendiz 3.3.8.		COLINA BUSI 11d. TITLE		UP, SRL	
there has been no further product determined in Article 4.12. Annex - This certificate consists of pa 11a. AUTHORIZED \$IGNATURE	4.1, or Apendiz 3.3.8.		COLINA BUSI		JP, SRL	
there has been no further product determined in Article 4.12. Annex This certificate consists of pa 11a. AUTHORIZED SIGNATURE 11b. NAME (Print or Type)	4.1, or Apendiz 3.3.8.		COLINA BUSI 11d. TITLE		JP, SRL	

Component Questionnaire

Certificate of Origin

1. Goods consigned from (exporter's business name, address, country)	Reference No A Nº 0097882
Hua Jian International Shoe City (Ethiopian) P.I.C Block 1-B, Eastern Industrial Zone, Dukem City Administration Oromia Regional State, The Federal Democratic Republic of Ethiopia	GENERALIZED SYSTEM OF PREFERENCES CERTIFICATE OF ORIGIN (Combined declaration and certificate)
2. Goods consigned to (consignee's name, address, country) VCS GROUP, LLC 411 WEST PUTNAM AVENUE GREENWICH, CT 06830	FORM A Issued in
3. Means of transport and route (as far as known)	4. For official use
Loaded container in Dukem City From Dukem City to Djibouti by Truck From Djibouti to Newark by Vessel	

Factory Letterhead

Component Questionnair	e Duty Free Countries	
Factory / Address:		
Style Name:	VCS Group Material Description:	PO #(s):
Footwear Component	LEATHER UPPER	
s this an ongoing materi	al and is it purchased from the same supplier?	YES or NO
Supplier Name / Address		
Factory PO Number(s) to	Supplier:	
Must have the Supplier I	Name and their Material Reference #)	
	· · · -	

Preferential Tariff Treatment – Free Trade Agreements, General System of Preference (GSP)

	MANUFACTURER'S A	AFFIDAVIT & CERTIFIC	CATE OF ORIGIN
lanufacturer N	ame / Address		
/e hereby, affir	m and declare that the prod	lucts listed below are w	holly the growth of the count
r are substantia	ally transformed by us, or ce	rtified to be substantial	ly transformed by others, thro
ne process of m	anufacturing (other than si	mple combining, repack	aging, etc.) into its current
ORM. FIT. and F	UNCTION as indicated in th	e parts listing below.	

Manufacturers Affidavit of Origin

Cost

Sheet

		COST SHEET	- DR-CAFT/	4			
				Style Name:			
:				Quantity:			
					Cost Break	down of Material	s PER UNIT
Raw Material Supplier Name	Description of Raw Material		Country of Origin Raw Material	Quantity	Unit of Measure	Total	
				Image: Second	Style Name: Quantity:	Purchase Order: Style Name: Quantity: Quantity: Cost Break Country of Origin	Purchase Order: Style Name: Quantity: Cost Breakdown of Material Country of Origin

General System of Preferences (G.S.P.)

		(in	isert company	/ letterhead here)			
		(COST SHEET	- GSP / AGOA			
Commercial Invoice:				Purchase Order:			
Vendor Name:				Style Name:			
Manufacturer Name:				Quantity:			
Ship Date:							
				ORIGIN OF EACH	Cost Breako	lown of Material	s PER UNIT
				MATERIAL /		Unit Price	
	Raw N	Material Desc	ription	COMPONENT	Quantity	(USD)	Total

Cost Sheet

	MANUFACTURER'S AFFI	DAVIT & CERTIFICATE OF ORIGIN
	Ianufacturer Name / Address	
Manufacturer's		
Affidavit of Origin		
	/e hereby, affirm and declare that the products	listed below are wholly the growth of the co

*I*e hereby, affirm and declare that the products listed below are wholly the growth of the counture r are substantially transformed by us, or certified to be substantially transformed by others, three process of manufacturing (other than simple combining, repackaging, etc.) into its current DRM. FIT. and FUNCTION as indicated in the parts listing below.

Updated October 2022

Fish & Wildlife Product

Product made of fish and wildlife (ex: snake skin, shell) NON CIITIES product must indicate the following detail on the invoice.

- Genus
- Species
- Common Name
- Price per unit
- Cost per unit
- Country or Origin
- Farm Raised OR Taken from the Wild

All fish and wildlife must be vetted by the TRADE compliance team to ensure that the article does not require CITIES. Contact <u>SandyPray@camutogroup.com</u> and <u>ChristineStasny@camutogroup.com</u>